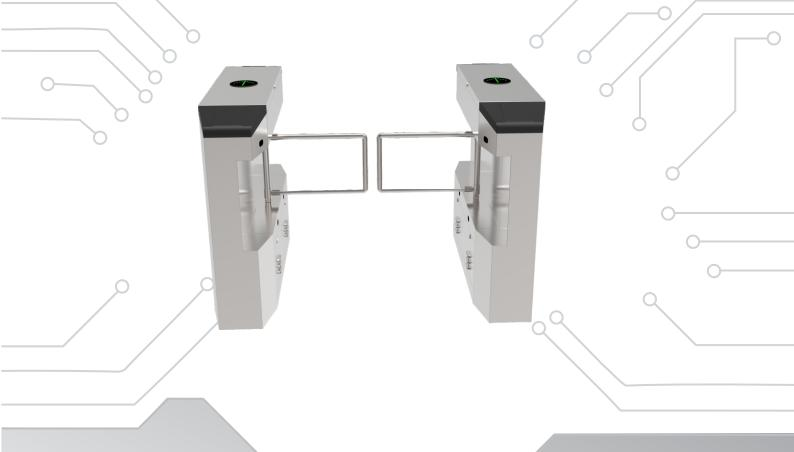





# **PEOPLE ENTRANCE** MANAGEMENT SYSTEM

## V-PM4100-SGT3 SWING GATE BARRIER







#### **FEATURES**

Selectable operating modes- single direction, bi-direction, always free or always locked

Heavy-duty design for 24 hours continue application

LED Direction indicators at each side

IP44 Ingress Protection rating

Automatic reset of barrier gate after each passage

Adjustable time out delay

Integration support with any smart card, RFID/ Biometric Reader through NO input

Top quality AISI 304 grade SS construction



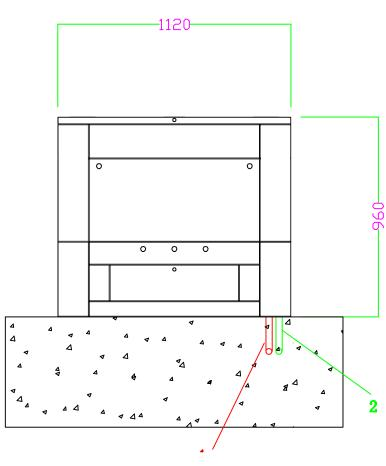
### V-PM4100-SGT3

Parameter	Specifications
Passage width	1100mm
Throughput rate	10 to 20 p/m with access control and without access control
Locking Mechanism	Trigger force for entry and exit
Fail safe & Fail lock	Fail safe & Fail lock variants in the event of removal of power supply
Power supply	100~240 V AC
Operational voltage	24 V DC
Max power consumption	35W
Frequency	50~60 Hz
Protection level	IP 44
Working temperature	-25~+70°C
Electro-magnetic drive	DC motor
Dimension	1200x280x960mm
Net weight	75 kg
Certifications	CE, FCC, ROHS

\*Exact products and specifications shown may vary by geographic region and are subject to change without notice. Weights and measurements are approximate and may vary.



Unit: mm



#### VANTAGE INTEGRATED SECURITY SOLUTIONS LIMITED.

B3, Bredon House 321, Tenttenhall Road Tettenhall, Wolverhampton West Midlands, WV6 0JZ United Kingdom Ph:+44-1902-793383, Email: sales@vantagesecurity.com www.vantagesecurity.com (AN ISO 9001 : 2008, ISO 14001:2004 CERTIFIED COMPANY)

